

Q1 2013 Trading update 24 April 2013





Forward-looking statements

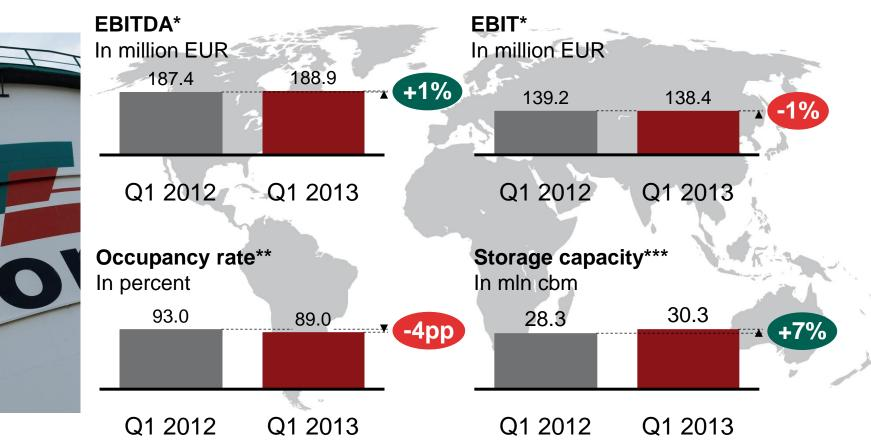
This document contains "forward-looking statements", based on currently available plans and forecasts. By their nature, forward-looking statements involve risks and uncertainties because they relate to events and depend on circumstances that may or may not occur in the future, and Vopak cannot guarantee the accuracy and completeness of forward-looking statements.

These risks and uncertainties include, but are not limited to, factors affecting the realization of ambitions and financial expectations, developments regarding the potential capital raising, exceptional income and expense items, operational developments and trading conditions, economic, political and foreign exchange developments and changes to IFRS reporting rules.

Statements of a forward-looking nature issued by the company must always be assessed in the context of the events, risks and uncertainties of the markets and environments in which Vopak operates. These factors could lead to actual results being materially different from those expected, and Vopak does not undertake to publicly update or revise any of these forward-looking statements.



Q1 2013 Summary EBIT(DA) in line with Q1 2012

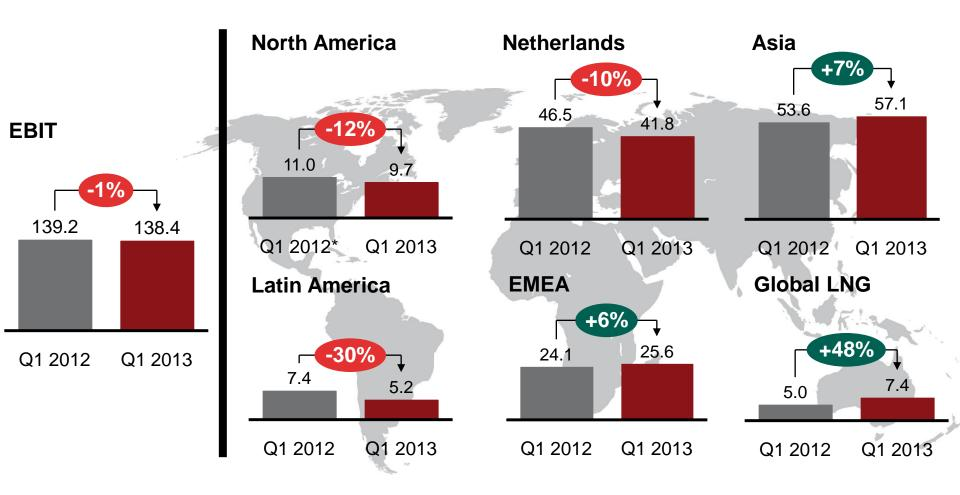


* Excluding exceptional items; including net result from joint ventures and associates; ** Excluding joint ventures and associates; *** For the joint ventures and associates 100% of the storage capacity is included.

Note: Due to the application of the Revised IAS 19, EBIT and EBITDA for Q1 2012 have been restated both by EUR 1.2 million from EUR 138.0 million to EUR 139.2 million and from EUR 186.2 million to EUR 187.4 million respectively.



Q1 2013 EBIT in line with Q1 2012

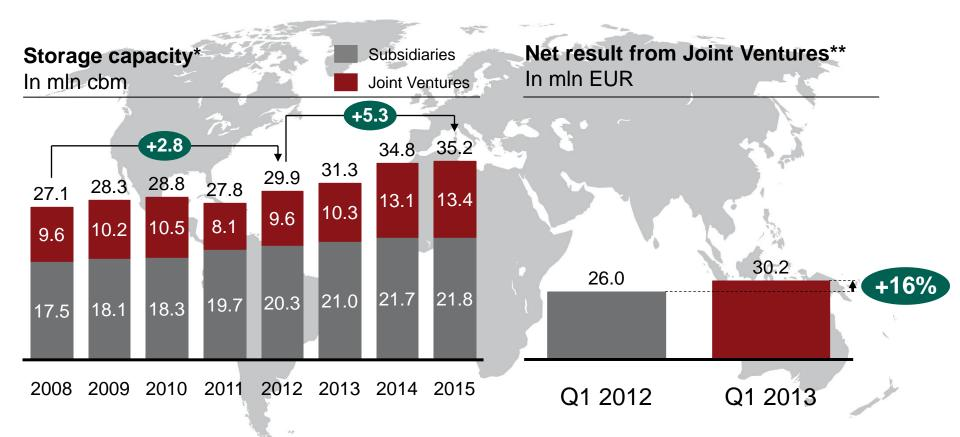


* Including the settlement of an insurance claim of EUR 1.2 million.

Note 1: EBIT in EUR million; excluding exceptional items; including net result from joint ventures and associates. Note 2: Due to the application of the Revised IAS 19, EBIT for Q1 2012 has been restated.



Strategic alliances support Vopak's growth strategy

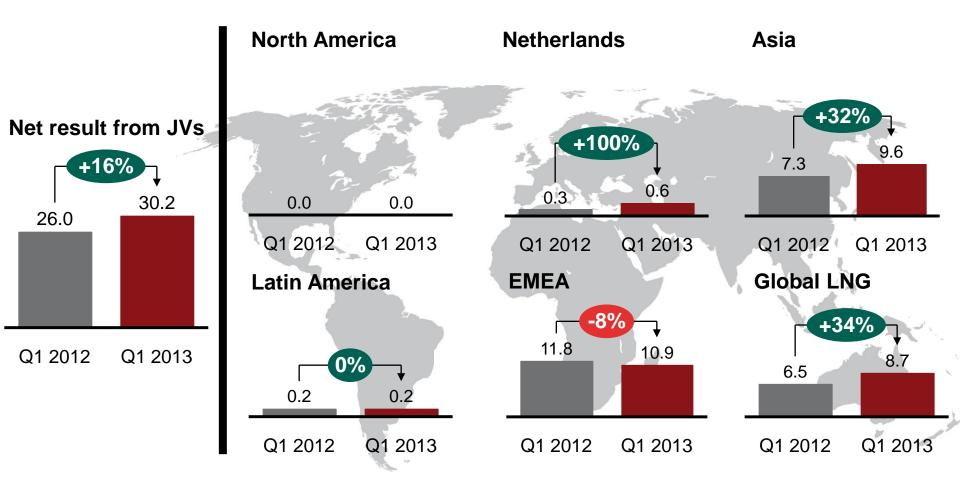


* For the joint ventures and associates 100% of the storage capacity is included (including projects under construction estimated to be commissioned for the period Q2 2013-2015).

* Excluding exceptional items; including associates.

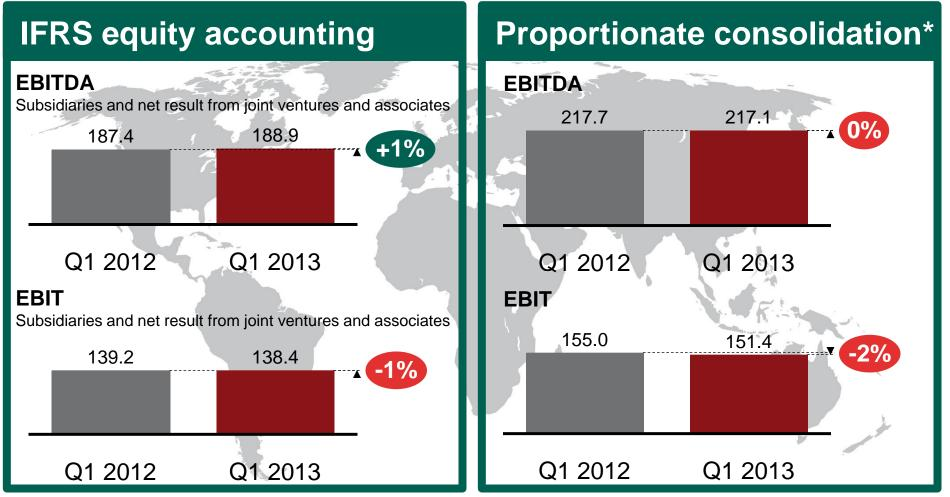


The net result of joint ventures rose by 16%, mainly due to Asia and Global LNG



Note: Amounts in EUR million; including associates; excluding exceptional items.

IFRS equity accounting versus proportionate consolidation



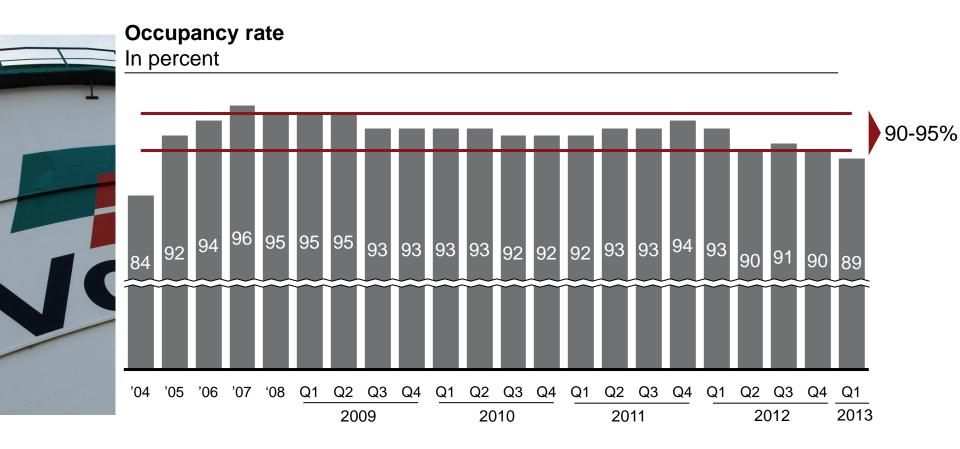
* Vopak consolidated including proportional consolidation of joint ventures in tank storage activities. Note 1: In EUR million; Excluding exceptional items.

Note 2: Due to the application of the Revised IAS 19, EBITDA and EBIT for Q1 2012 have been restated. 7 Q1 Trading Update 24 April 2013



Healthy occupancy rates

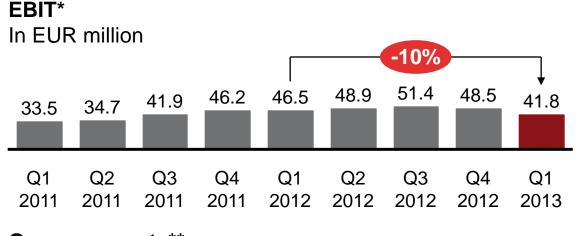
Decreased occupancy rate mainly due to current market conditions for crude and gasoil storage in the Netherlands division

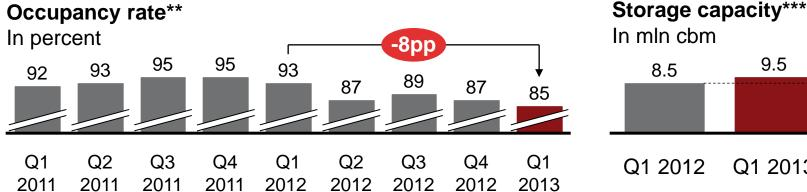


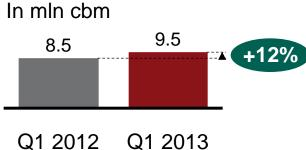
Note: Excluding joint ventures and associates.

Netherlands

- Higher pension costs and lower occupancy rates in crude and gasoil storage
- Robust storage demand for other oil products/specialty chemicals





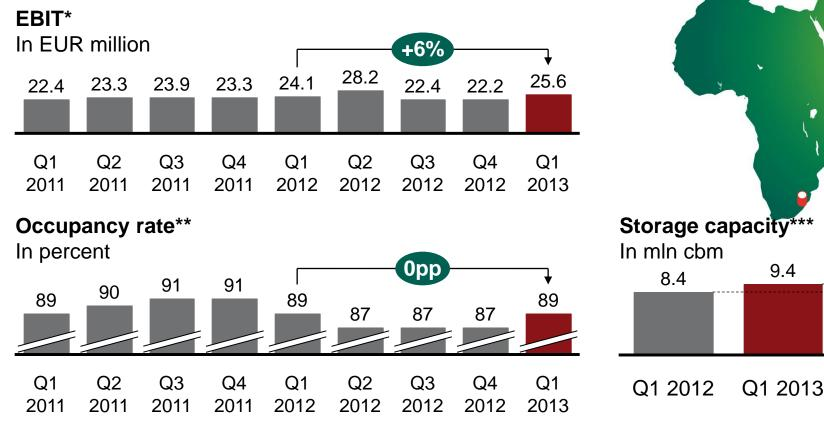


* Excluding exceptional items; including net result from joint ventures and associates; ** Excluding joint ventures and associates; *** For the joint ventures and associates 100% of the storage capacity is included. Note: Due to the application of the Revised IAS 19, EBIT for 2012 has been restated.



EMEA

- New oil terminal in Algeciras (Spain) was opened
- Lower results in Estonia
- Higher throughputs in the UK



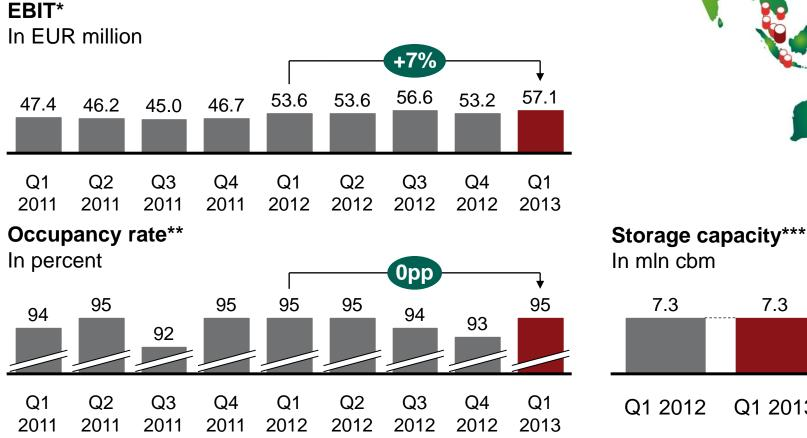
* Excluding exceptional items; including net result from joint ventures and associates; ** Excluding joint ventures and associates; *** For the joint ventures and associates 100% of the storage capacity is included. Note: Due to the application of the Revised IAS 19, EBIT for 2012 has been restated.



+12%

Asia

- Additional chemical storage capacity in Banyan
- Better performance in India
- Currency translation gain of EUR 0.4 million in EBIT



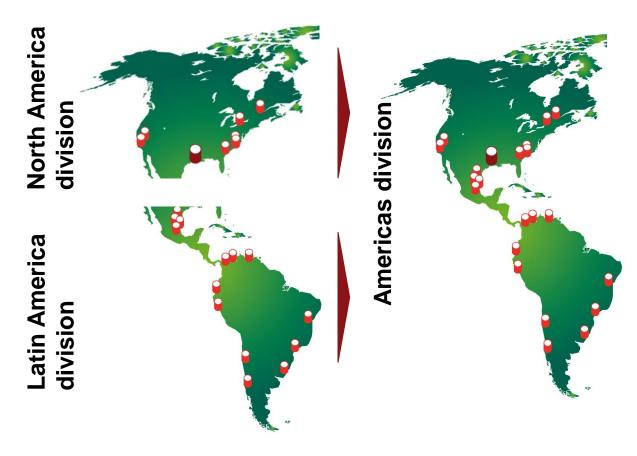
7.3

Q1 2013

0%

* Excluding exceptional items; including net result from joint ventures and associates; ** Excluding joint ventures and associates; *** For the joint ventures and associates 100% of the storage capacity is included. Note: Due to the application of the Revised IAS 19, EBIT for 2012 has been restated.

North America and Latin America divisions will be merged into the Americas division As of 1 May 2013



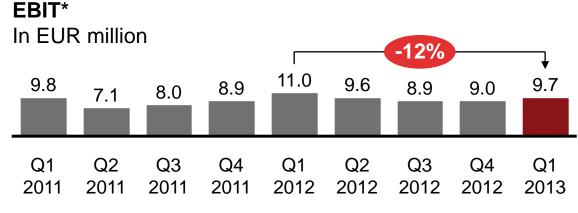
- Motivated by a desire to further simplify the divisional structure
- Combining the capabilities to capture growth opportunities in the region



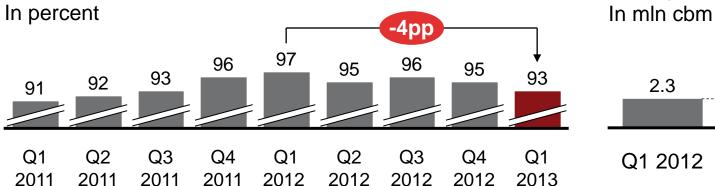
North America

- Q1 2012 results include the settlement of an insurance claim of EUR 1.2 million

- Reduced activities at the terminal in Los Angeles, partly compensated by higher activities at the Gulf Coast terminals



Occupancy rate**



Q1 2012 Q1 2013

2.3

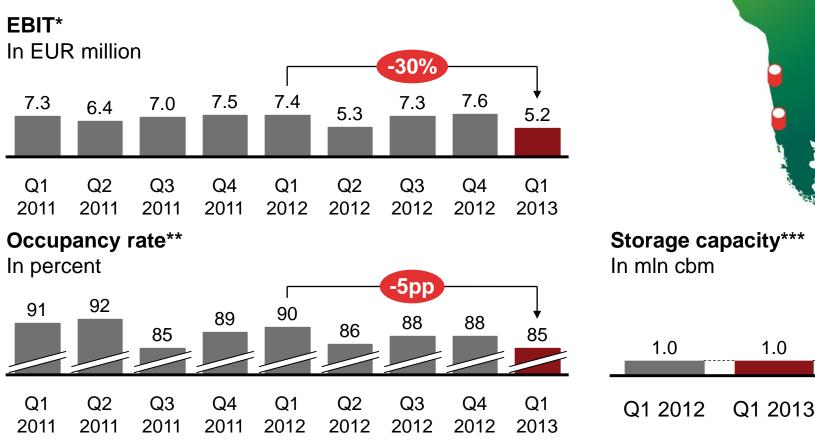
Storage capacity***

* Excluding exceptional items; including net result from joint ventures and associates; ** Excluding joint ventures and associates; *** For the joint ventures and associates 100% of the storage capacity is included. Note: Due to the application of the Revised IAS 19, EBIT for 2012 has been restated.



Latin America

- Currency translation loss of EUR 0.7 million
- Reduced activity in Brazil





0%

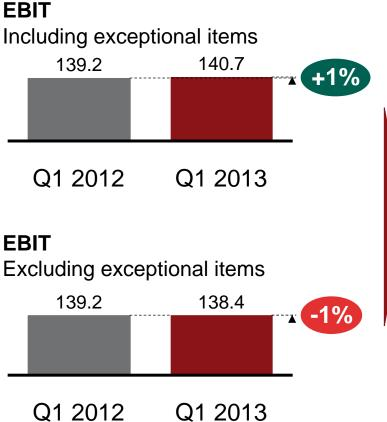
opak

* Excluding exceptional items; including net result from joint ventures and associates; ** Excluding joint ventures and associates; *** For the joint ventures and associates 100% of the storage capacity is included. Note: Due to the application of the Revised IAS 19, EBIT for 2012 has been restated.

14 Q1 Trading Update 24 April 2013

Exceptional items Q1 2013





- In March 2013, we made major progress to sell our minority share in the joint venture Xiamen Paktank Company Ltd. (China). As a result, our interest in the joint venture has been reclassified from Joint ventures and associates to Assets held for sale and an impairment of EUR 6.8 million has been reversed, which is reported as an exceptional gain.
- Restructuring provision of EUR 2.2 million in Latin America due to the merger of the North America and Latin America divisions into the Americas division
- An impairment of EUR 2.3 million on pre-engineering costs due to a scope change in Bahía Las Minas (Panama)

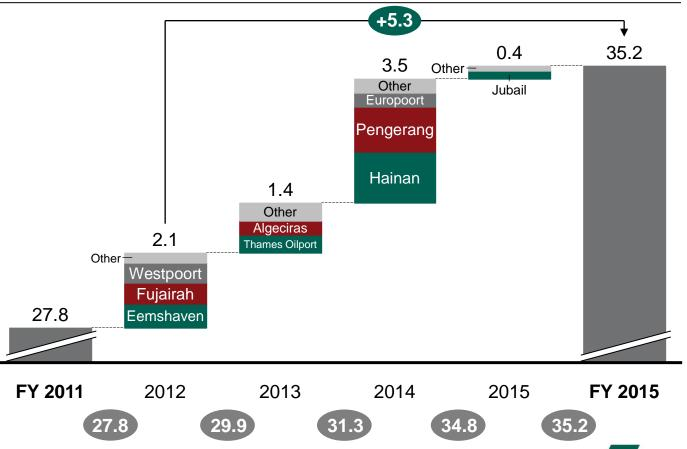
Note 1: In EUR million; including net result from joint ventures and associates. Note 2: Due to the application of the Revised IAS 19, EBIT for Q1 2012 have been restated.



Capacity growth under construction

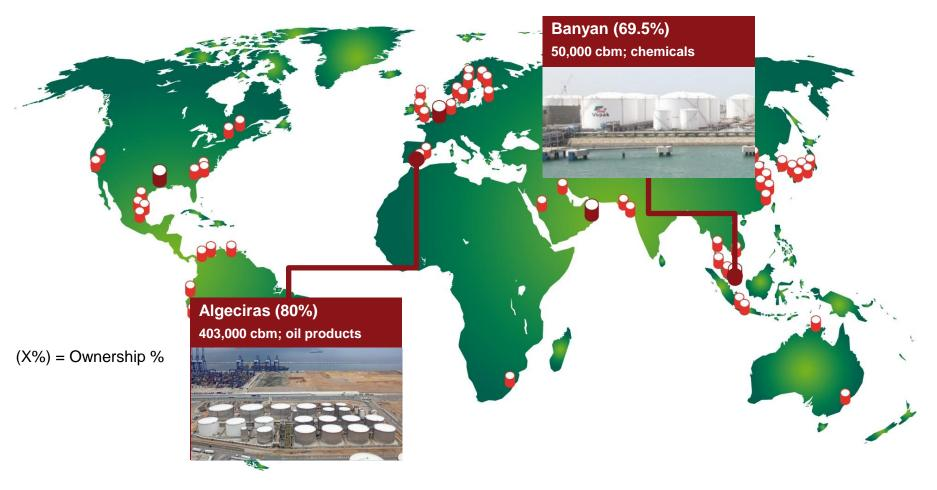
Several additional expansion opportunities currently under study to continue Vopak's capital-disciplined growth strategy

Capacity developments under construction



Note: For the joint ventures and associates, 100% of the storage capacity is included.

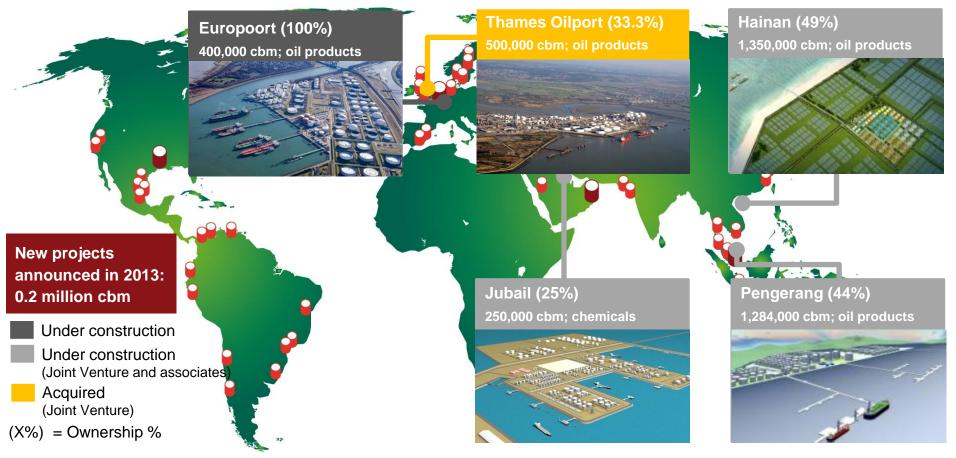
Projects commissioned in Q1 2013 Storage capacity increased by 0.4 million cbm



Note: 100% of the storage capacity is included.

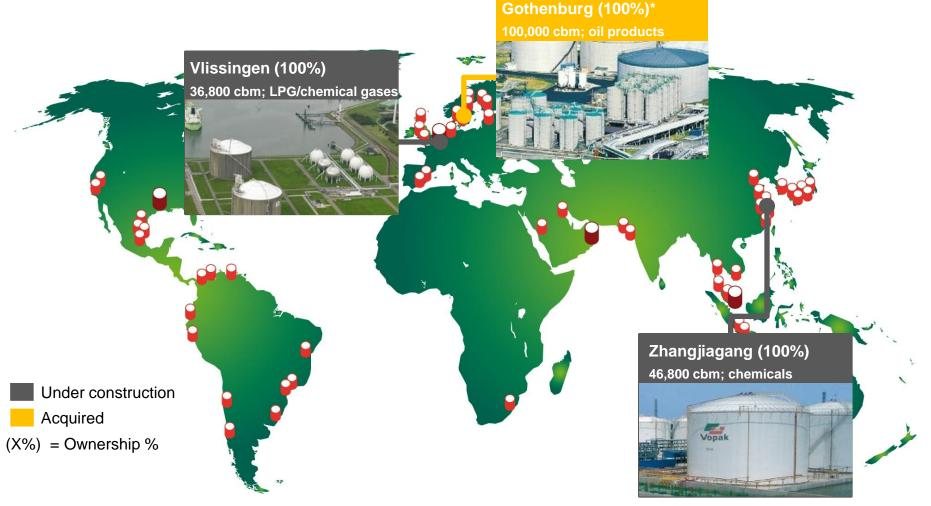


Various projects under construction 4.9 million cbm total storage capacity under construction



Note 1: This is only a selection of projects; expected to be commissioned in the years 2013 up to and including 2015. Note 2: For the joint ventures and associates, 100% of the storage capacity is included.

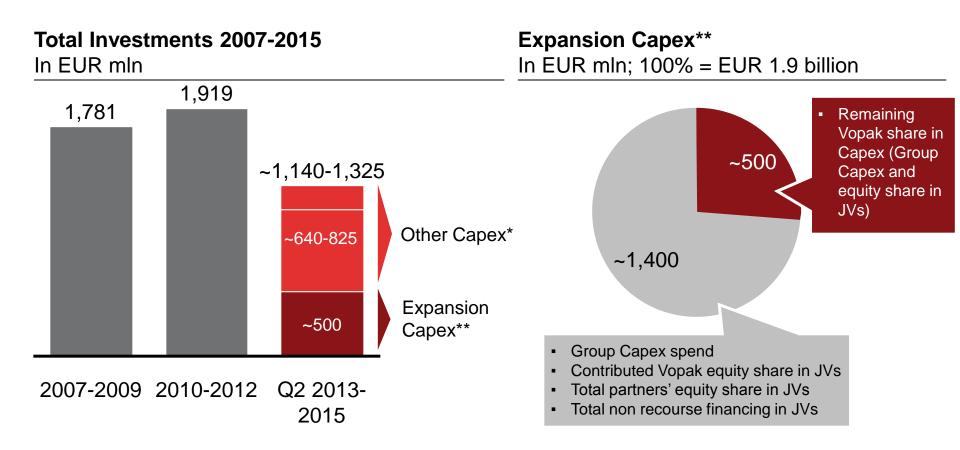
New projects announced in 2013 Storage capacity announced: 0.2 million cbm



* Acquisition of additional rock caverns is expected to be commissioned in the second quarter of 2013. This acquisition will have limited impact both from an investment and earnings perspective. 19 Q1 Trading Update 24 April 2013



Capital disciplined growth Total investments



* Sustaining and Improvement Capex.

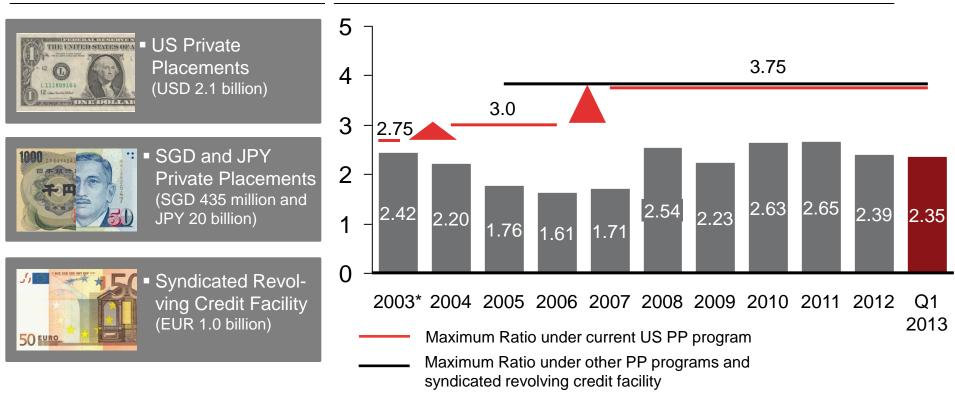
** At 31 March 2013; Total Capex related to 4.9 million cbm under construction in the years 2013 up to and including 2015.



Capital disciplined growth

Balanced leverage provides financial headroom to complete the storage capacity expansions currently under construction and to support the identification of new growth opportunities

Access to Capital Markets** Net senior debt : EBITDA ratio



* Based on Dutch GAAP.

** At 31 December 2012.



Outlook assumptions 2013

No material changes in product outlook assumptions

Oil products Chemicals LNG Industrial terminals **Biofuels & Vegoils** 2012 ~17.5-20% ~60% ~10-12.5% ~7.5-10% ~2.5-5% Robust Mixed Solid Mixed Solid ~60-65% <hr/>
17.5-20% ~5-7.5% 2013 <**~7.5-10%**> ~2.5-5% **Robust*** Steady* Solid Mixed Solid

* Except for Europe, where we have a variety of experiences in certain product-market combinations.

Note: width of the boxes do not represent actual percentages; company estimates.

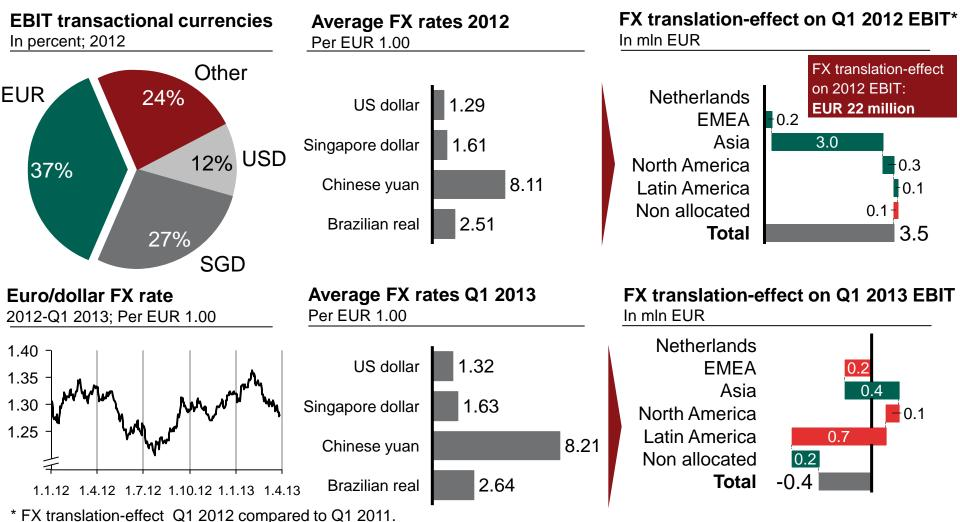


Share of EBIT

~x%

FX translation effect 2013

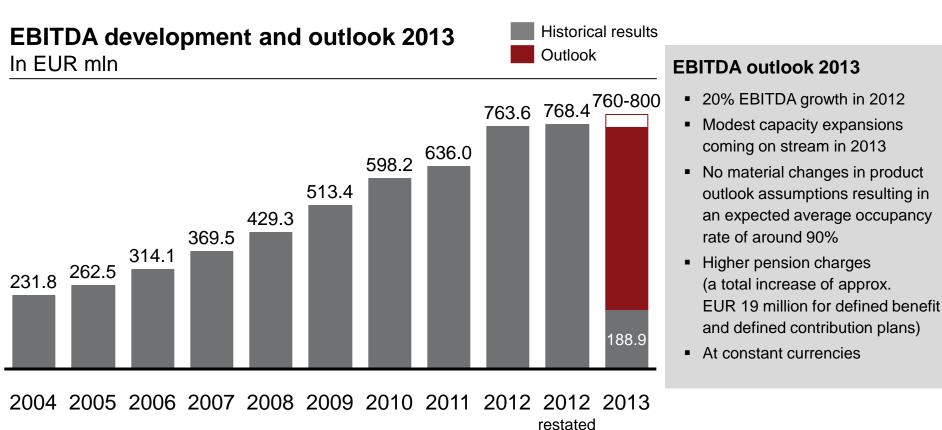
Negative foreign exchange developments year to date



Source: Reuters.

Note: Excluding exceptional items. 23 Q1 Trading Update 24 April 2013

Vopak expects to realize an EBITDA at constant currencies of between EUR 760-800 million in 2013



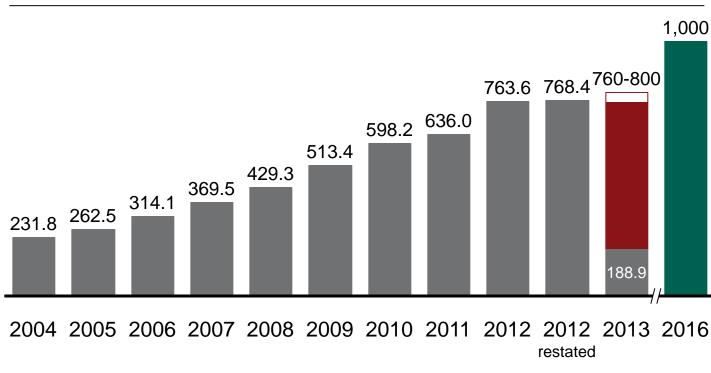
Note 1: The long-term financing activities completed in 2012 are expected to weigh on EPS development due to higher net financing costs.

Note 2: Excluding exceptional items; including net result from joint ventures and associates.



It is Vopak's ambition to realize an EBITDA of EUR 1 billion in 2016

EBITDA development, outlook 2013* and ambition 2016 In EUR mIn



* On a constant currency basis at 31 March.

Note: Excluding exceptional items; including net result from joint ventures and associates.



Ambition 2016

- In order to achieve this ambition, among other factors, the identification, approval and successful and timely execution of additional profitable expansion projects, our continued ability to manage our cost base and a continuation of the price and capacity trends observed at our existing terminals are required.
- While we continue to have a range of potential projects under consideration, we remain committed to the capital disciplined execution of our strategy.



Other themes in 2013



- In April 2013, Vopak reached a satisfactory resolution of its lawsuit with Intercontinental Terminals Company (ITC) and Mitsui & Co. (U.S.A.), Inc.
- The settlement enables Vopak's Deer Park Terminal in Houston to continue its current and foreseen operations in a sufficiently flexible manner for the long term.
- Vopak has agreed with ITC on the operational procedures around the use of the rail track that connects the Deer Park terminal with the main lead rail track.
- The court case will be withdrawn as a consequence of the settlement reached.



Update on equity-like

alternatives

 In line with its strategy, Vopak aims to execute its internal and external growth plans, while maintaining a balance between debt and equity funding that it considers healthy.



- On 23 April 2013, Vopak decided to expand its storage capacity in Vlissingen (Netherlands) by 36,800 cbm for LPG and chemical gases.
- The additional storage capacity is expected to be commissioned in the fourth quarter of 2014.



"We have built our company over 400 years on trust and reliability."



Royal Vopak

Westerlaan 10 Tel: +31 10 4002911 3016 CK Rotterdam The Netherlands

Fax: +31 10 4139829 www.vopak.com

